



THE AT THE UNIVERSITY OF HAWAI'I

Hawaii Select Committee Update

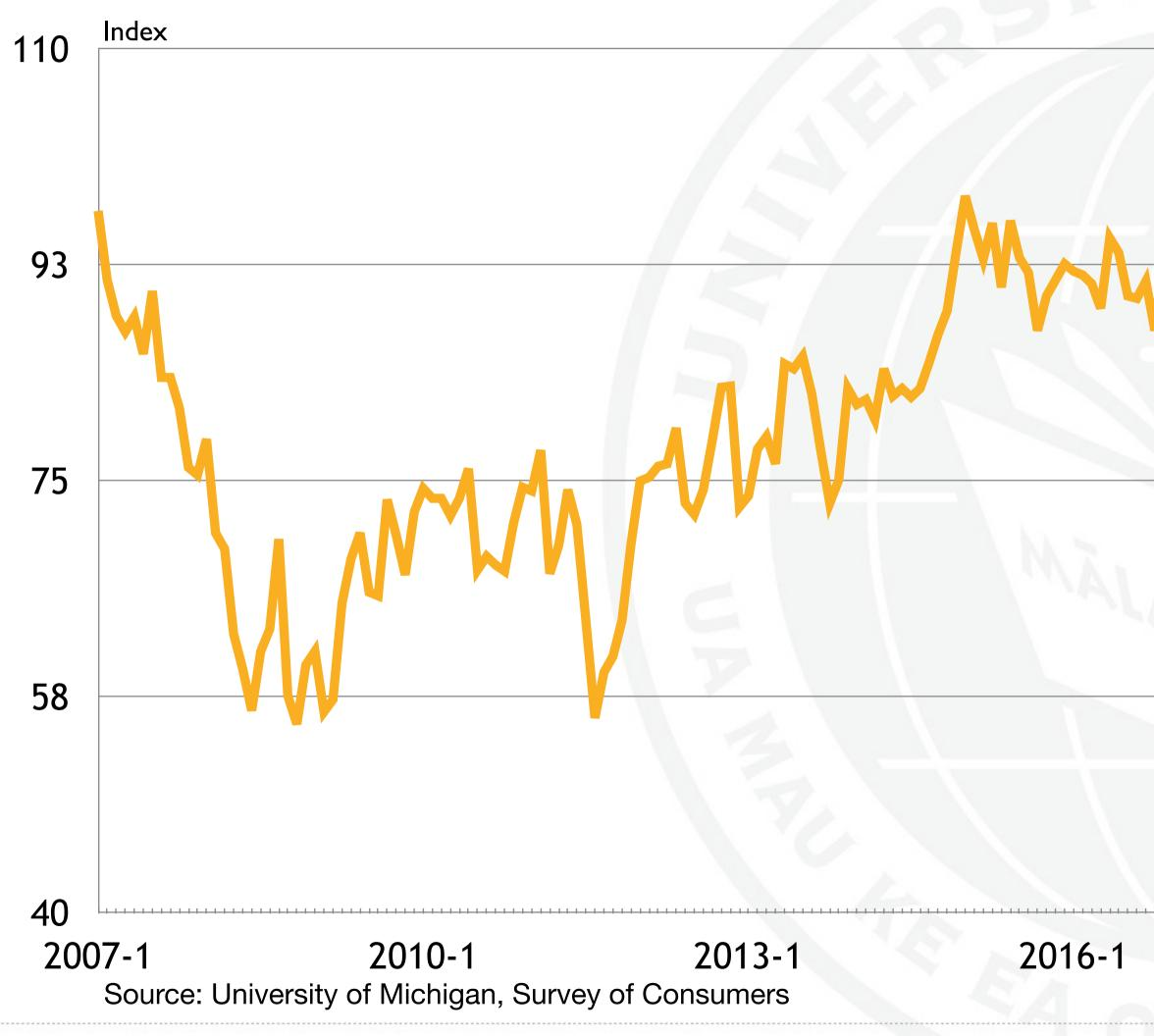
Dr. Carl Bonham **Executive Director, UHERO**

August 31, 2020



Consumers retreat when coronavirus surges

University of Michigan consumer sentiment index



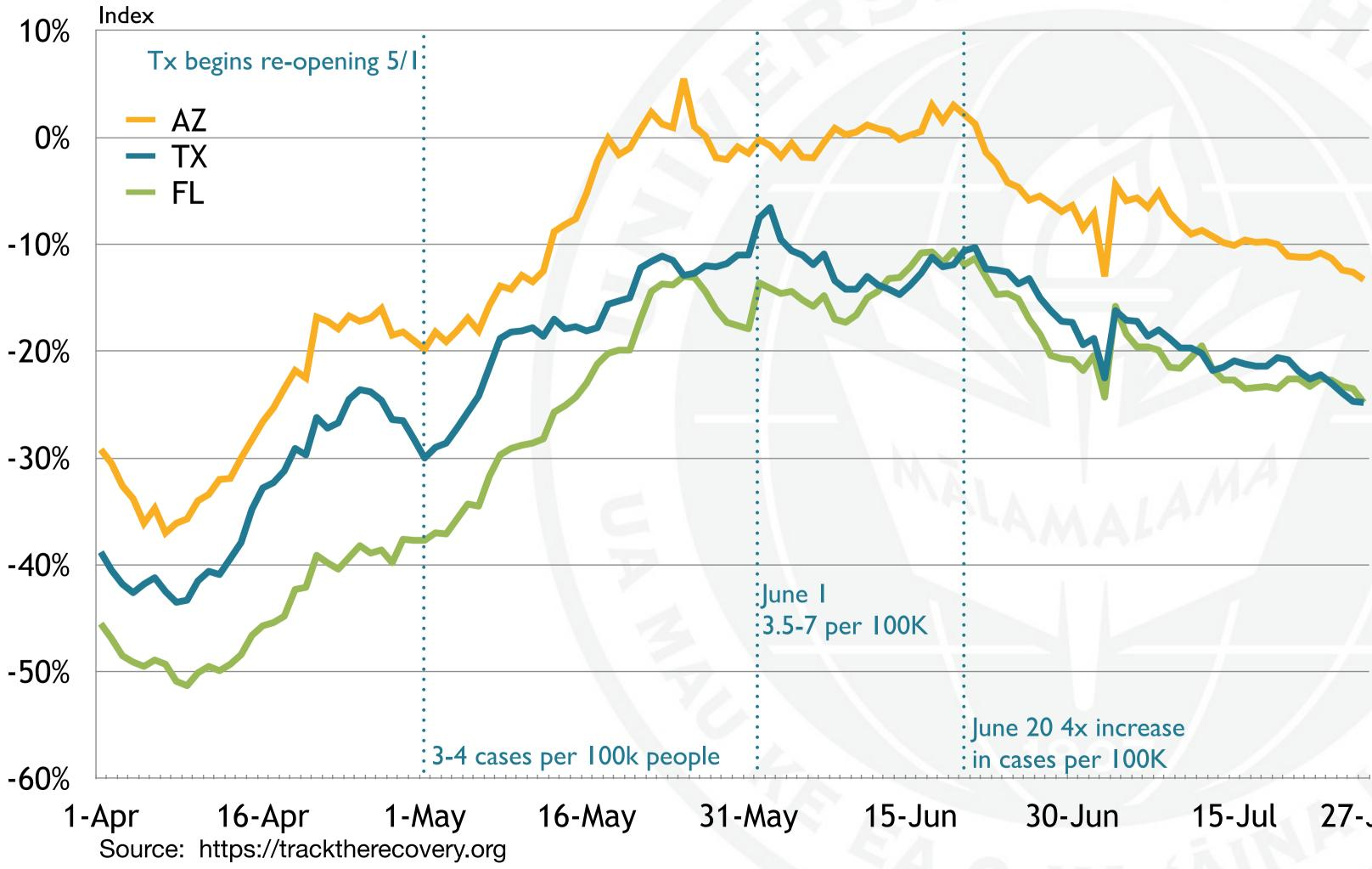
WWW.UHERO.HAWAII.EDU

2019-1

UHERO

Sound public health policy is the best economic policy

small business revenue declines with case counts



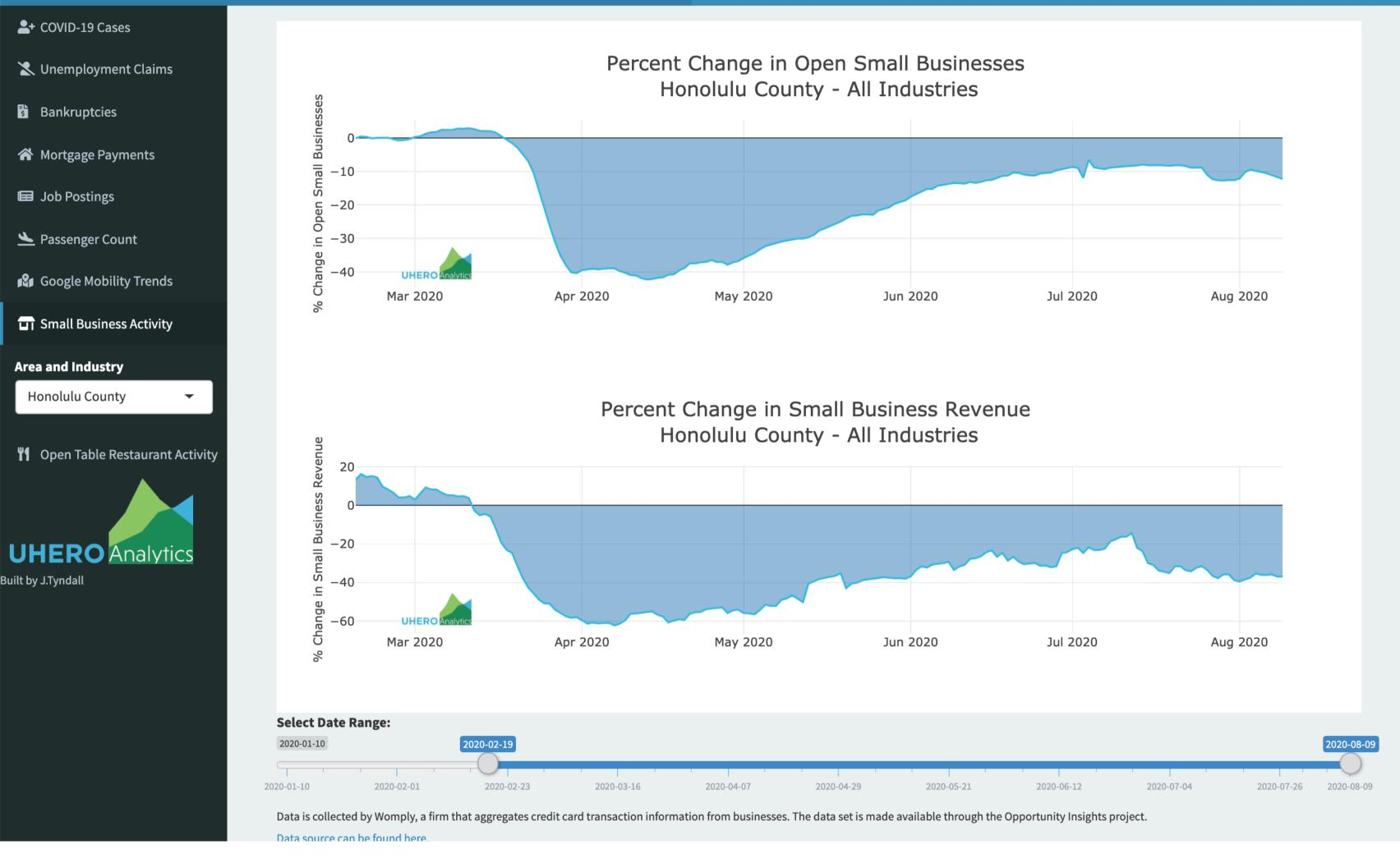
August 31, 2020

WWW.UHERO.HAWAII.EDU

27-Jul

Oahu Kama'aina re-opening in retreat as case counts rise

Hawai'i High Frequency Economic Data



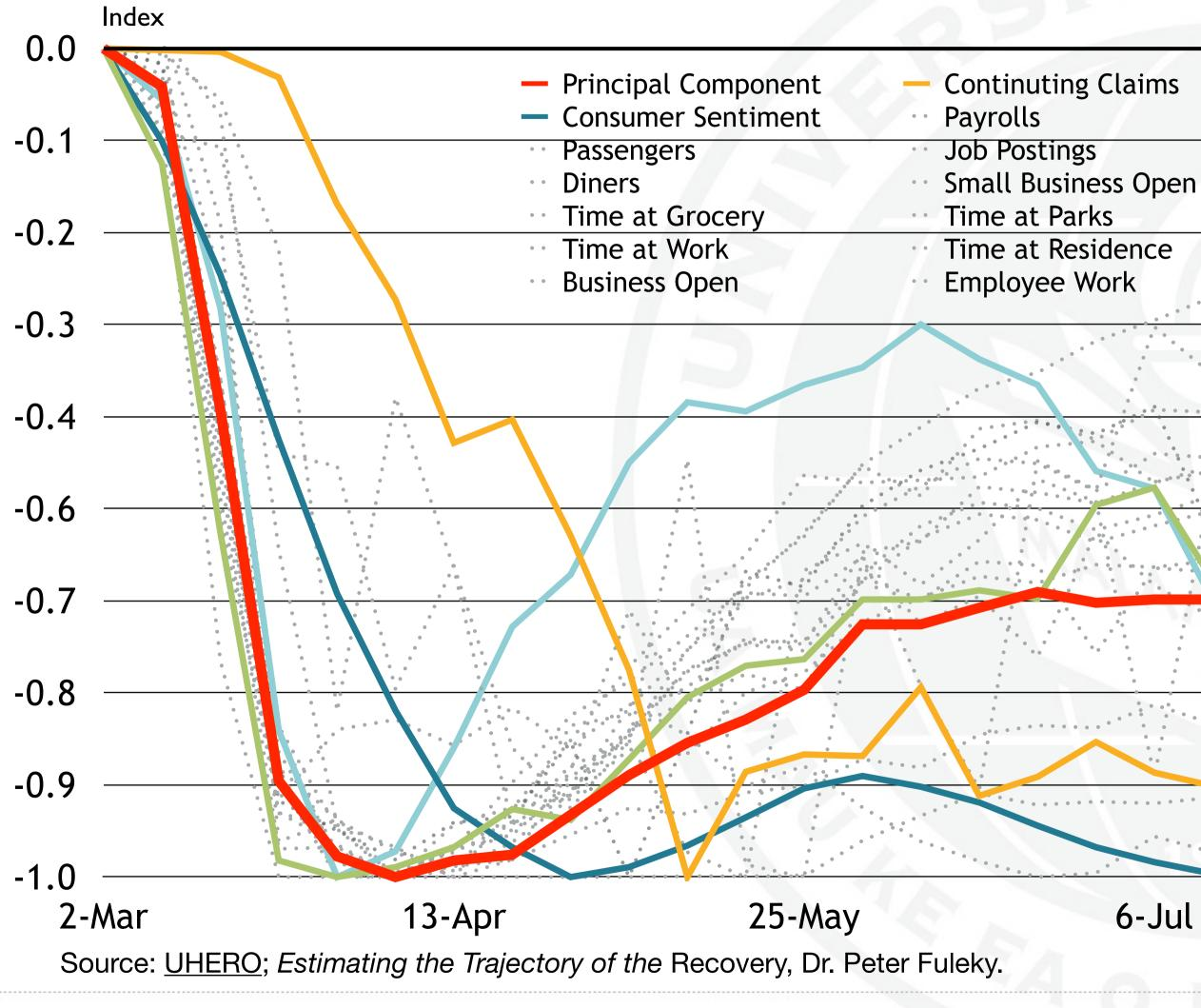
Source: https://uheroanalytics.shinyapps.io/highfrequency/?t=womply

August 31, 2020

WWW.UHERO.HAWAII.EDU

Preliminary research suggests economy weakening

summarizing twenty high frequency indicators



August 31, 2020

WWW.UHERO.HAWAII.EDU

Small Business Rev Google Search-Covid Mobility Time at Retail Time at Transit Hours Worked **MEI Dallas Fed**

6-Jul

17-Aug

UHERO – Chamber of Commerce Hawaii Survey II

Business Outlook:

(with no additional federal support and visitor quarantine till October 1)

	More staff cuts and reductions	Do not e
State of Hawaii	34.6%	
Honolulu	40.2%	
Hawaii	29.1 %	
Maui	41.2%	
Kauai	31.0%	

Source: https://uhero.hawaii.edu/survey-update-shows-widespread-hardship-for-local-businesses/



expect to survive

16.8%

15.0%

16.3%

24.3%

12.6%

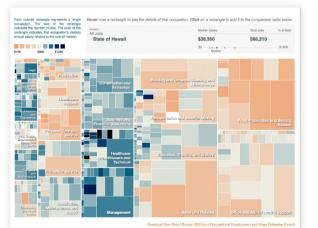


Mission & Focus

Conduct rigorous, independent economic research on issues that are both central to Hawai'i and globally relevant.

- Analytics
- Energy Policy & Planing

- Environmental Policy & Planning
- Forecasts



Analytics

The UHERO Analytics team uses data to generate economic insights that are important to Hawai'i. By leveraging large data resources, we provide unbiased analysis of economic issues. We communicate findings through data visualizations, public data repositories and clear economic analysis.



Energy Policy and Planning Group

UHERO fellows conduct research to evaluate impacts of past and prospective energyrelated policies, and engage with policymakers and stakeholders on contemporary and emerging energy issues, such as renewable energy and associated clean air goals, energy efficiency, electric vehicles, and carbon taxes.



Environmental Policy and Planning Group

The UHERO Environmental & Policy Planning Group partners with government, non-profit, business, and community groups to address Hawai'i's key environmental policy challenges. To do so we employ a diverse set of interdisciplinary methods and tools to study the interconnection between human and natural systems with the purpose of contributing to more effective decision making. We specifically work in the linked areas of water, energy, food systems, watersheds, and coastlines, where an overarching theme is how to mitigate and adapt to land use and climate change and their effects on these systems.



Forecast

UHERO Forecasts provide the Hawaii community with analysis of economic trends in the State and the Asia-Pacific region.

WWW.UHERO.HAWAII.EDU

August 31, 2020

Housing More to come



Housing

The UHERO Housing Policy Group provides rigorous analyses to inform debates regarding housing in Hawai'i, with a focus on the high housing cost burdens experienced by the State's residents. This problem is multiscalar in its origins and thus requires a bundle of analyses ranging from longitudinal portraits of the State's housing market, to estimates of the impact of housing costs on diverse communities, to objective evaluations of proposed policy solutions.

UHERC

😑 😑 💿 UHERO Data Porta	al ×	+			
\leftarrow \rightarrow C \cong data.uhero.	hawaii.edu/#/an	alyzer			
UHERO.data					
> At a Glance	Analyz	Zer Share			
> Employment	7 (i i cu y 2				
> Visitor Industry	UHEROAnaly	Zoom 1Y	5Y 10Y All		From Ju
> Income					
> Construction & Housing	30.00				
> External Indicators	_{20.00}				
> Population	10.00				
> Prices	0.00	Jul '19	Sep '19	Nov '19	Jan '20
> State Revenue					
> County Revenue & Expenditures		1990		2000	201
> Consumer Finance			- Unemployment Rate Unemployment Rate	(%) (Maui County; Mont	thly; Seasonally Adjuste
Analyzer (4)			 Unemployment Rate Unemployment Rate 		

Tooltip Display: 🗌 Series Name 🗌 Units 🗌 Geography

About

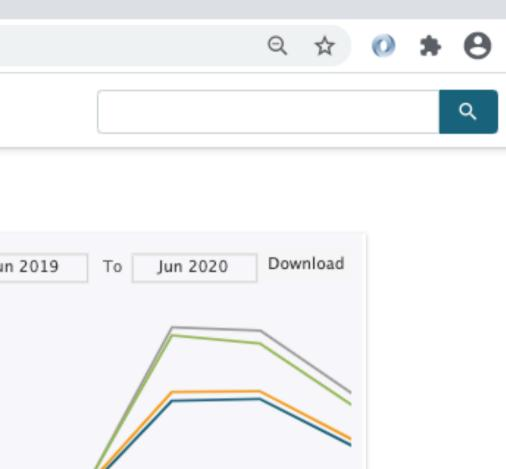
Built By UHERO Analytic

Year/Year
 Year-to-Date
 Download CSV

		2020-02	2020-03	2020-04	2020-05	2020-06
۵	Unemployment Rate (%) (H	2.6	2.2	20.6	20.9	12.0
\$	Unemployment Rate (%) (M	2.7	2.2	34.7	34.1	22.1
٠	Unemployment Rate (%) (H	3.4	2.9	22.3	22.4	13.2
۰	Unemployment Rate (%) (K	2.8	2.4	33.2	31.6	19.8

*Scroll to the right for additional statistics

		Date Range	Minimum Value	Maximum Value
۵	Unemployment Rate (%) (H	2019-06 - 2020-06	2.2 (2020-03)	20.9 (2020-05)
\$	Unemployment Rate (%) (M	2019-06 - 2020-06	2.2 (2020-03)	34.7 (2020-04)
٠	Unemployment Rate (%) (H	2019-06 - 2020-06	2.9 (2020-03)	22.4 (2020-05)
*	Linemployment Rate (%) (K	2019-06 - 2020-06	2.4 (2020-03)	33.2 (2020-04)



Mar '20 May '20 May '20 10 Justed) (left) ed) (left) sted) (left) ted) (left)